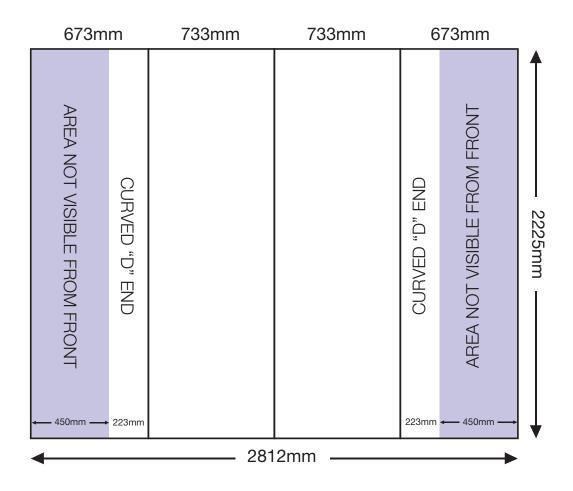


ARTWORK TEMPLATE: 3x2 Straight Pop-up

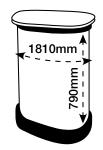
Actual Size: 2812mm x 2225mm Quarter Size Artwork: 703mm x 556.25mm



CHECKLIST

- Create document at quarter size and save as a high resolution PDF or EPS file.
- Please use either Adobe Illustrator or Adobe InDesign to create your artwork.
- Position all text or logos 450mm away from the left and right side of the pop-up as this wraps around the back.
- Do not add any crop marks, registration marks, panel lines or outside bleed.
- Please make sure all pictures and graphics are embedded in the artwork.
- Create as one piece of artwork rather than individual panels.
- Supply in CMYK colour mode
- PLEASE CONVERT ALL TEXT TO OUTLINES.

www.exhibition-stand.co.uk



Graphic wrap template is on the following page



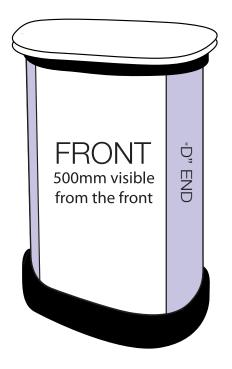
ARTWORK TEMPLATE: Graphic Wrap

Actual Size: 1810mm x 790mm

655mm	500mm	655mm	_
"D" END	FRONT 500mm visible from the front	"O"	▲ 790mm ↓
▲ 1810mm →			•

CHECKLIST

- Document size is 1810mm (wide) x 790mm (high).
- Supply as a high resolution PDF or EPS file.
- Do not add any crop marks, registration marks, panel lines or outside bleed.
- Supply in CMYK colour mode.
- PLEASE CONVERT ALL TEXT TO OUTLINES.



www.exhibition-stand.co.uk